

The Campaign for Trinity: Making Trinity Stronger and more Welcoming for All!

Before and After Photos

Sexton's House Exterior Repairs












Exterior After Repairs and painting



Sexton's House interior repairs and renovations

- Redesigned layout
- Created 3rd BR
- Painting, carpet, repairs to walls and woodwork



Example of rough condition of interior



Finished results inside









Fix cause of leaks in school building




Damage to stone façade from leaks








Replace rusted A/C units



Coping to eliminate water saturation into walls

Bay in PH was separating from wall and leaking



Walkways before and after









Wheelchair walkway under construction







Room for wheelchair in pews

Before renovaton


















Rusted hinges replaced



Delivering new air conditioner chillers

Chillers lifted over church






\$20,000 controller for air conditioning

New fire alarm and sprinkler system \$140,000









Sprinkler Head in Basement

ED





Doors & walls modified for fire safe stairwell

Stairwell enclosed for fire safety



Upcoming Projects

Church Lighting Project: Eliminate Dark Pews in Church




15 switches control lights in church– convert to digital controls





Restroom Replacement (add accessible)



Create Storage Room






Renovate Serving Area

Location for wheelchair lift





Parish Hall doors to be refinished and hinges replaced

